

SRA2202N

PNP Silicon Transistor

Descriptions

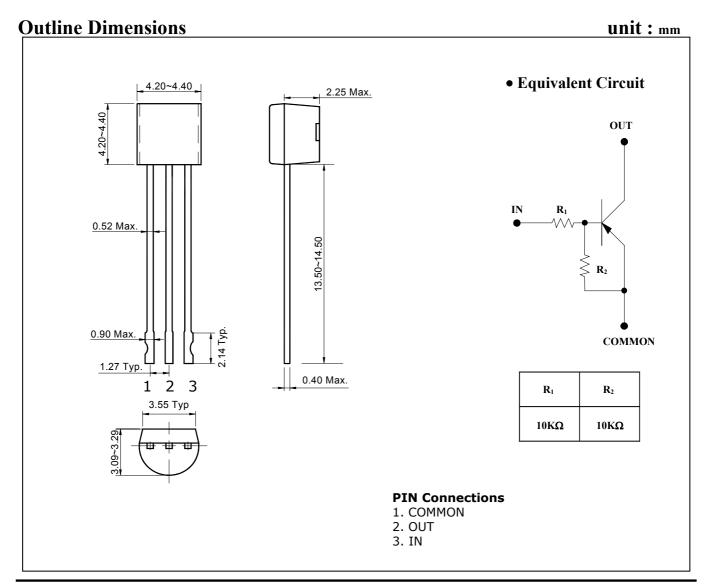
- Switching application
- Interface circuit and driver circuit application

Features

- With built-in bias resistors
- Simplify circuit design
- Reduce a quantity of parts and manufacturing process
- Complementary pair with SRC1202N

Ordering Information

Type NO.	Marking	Package Code		
SRA2202N	SRA2202	TO-92N		



Absolute Maximum Ratings

(Ta=25°C)

Characteristic	Symbol	Rating	Unit
Output voltage	Vo	-50	V
Input voltage	$V_{\rm I}$	-30, 10	V
Output current	I_{O}	-100	mA
Power dissipation	P_D	400	mW
Junction temperature	T _J	150	°C
Storage temperature range	T_{stg}	-55 ~ 150	°C

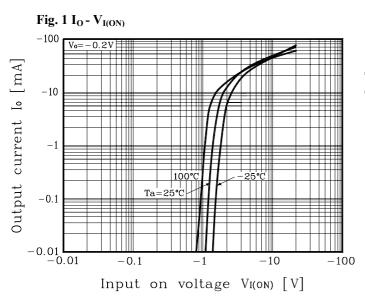
Electrical Characteristics

(Ta=25°C)

Characteristic	Symbol	Test Condition	Min.	Typ.	Max.	Unit
Output cut-off current	I _{O(OFF)}	$V_0 = -50V, V_I = 0$	-	-	-500	nA
DC current gain	G_{I}	V_O =-5V, I_O =-10mA	50	80	-	1
Output voltage	$V_{O(ON)}$	I_O =-10mA, I_I =-0.5mA	-	-0.1	-0.3	٧
Input voltage (ON)	$V_{I(ON)}$	$V_0 = -0.2V$, $I_0 = -5mA$	-	-1.8	-2.4	٧
Input voltage (OFF)	$V_{I(OFF)}$	$V_0 = -5V$, $I_0 = -0.1$ mA	-1.0	-1.2	-	٧
Transition frequency	f _T *	V_0 =-10V, I_0 =-5mA, f=1MHz	-	200	-	MHz
Input current	$I_{\rm I}$	V_I =-5V, I_O =0	-	-	-0.88	mA
Input resistor (Input to base)	R_1	-	7	10	13	K Ω
Input resistor (Base to common)	R ₂	-	7	10	13	K Ω

^{* :} Characteristic of transistor only

Electrical Characteristic Curves



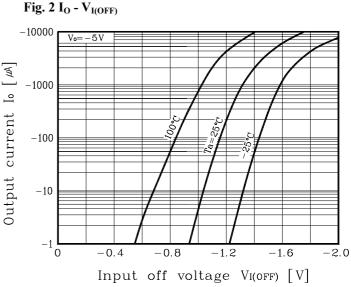
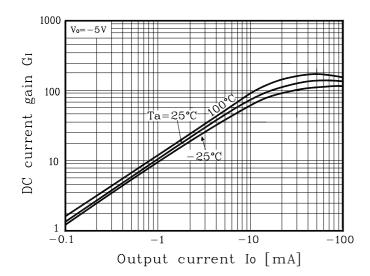


Fig. 3 G₁ - I₀



The AUK Corp. products are intended for the use as components in general electronic equipment (Office and communication equipment, measuring equipment, home appliance, etc.).

Please make sure that you consult with us before you use these AUK Corp. products in equipments which require high quality and / or reliability, and in equipments which could have major impact to the welfare of human life(atomic energy control, airplane, spaceship, transportation, combustion control, all types of safety device, etc.). AUK Corp. cannot accept liability to any damage which may occur in case these AUK Corp. products were used in the mentioned equipments without prior consultation with AUK Corp..

Specifications mentioned in this publication are subject to change without notice.